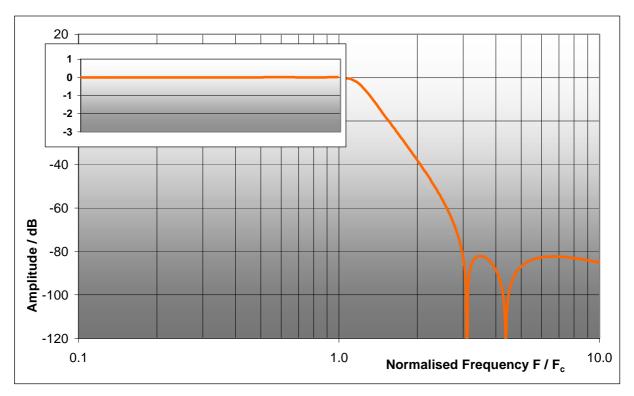


# Filter Response 41 General Purpose



## **Amplitude Response**

Kemo Filter Response 41 is a 8 pole Elliptic type filter. Designed with a flat passband, reasonable roll off, and linear phase. A very good general purpose filter, and is available on some Kemo systems with switchable high pass response.

Response 41 Data			
Equivalent Slope		51.8 dB / Octave	
Stopband (theoretical)		> -82 dB	
Overshoot (theoretical)		10.0 % at 1.60 /F <sub>c</sub>	
Risetime to 0.996		1.4/F <sub>c</sub>	
Mean phase line (theoretical)		-431 f/F <sub>c</sub>	
Attenuation / dB	Normalised Free	quency F / F <sub>c</sub> Attenuation / dB	
0.10	1.041	1.00	0.0
0.25	1.068	1.10	0.6
0.50	1.095	1.25	5.2
1.00	1.128	1.50	17.5
3.00	1.199	1.75	28.4
6.00	1.268	2	38.1
12.00	1.387	3	83.2
24.00	1.644	4	-
36.00	1.945	5	-
48.00	2.274	8	=
60.00	2.593	10	-
80.00	2.985	=	-

# · Kemo Limited

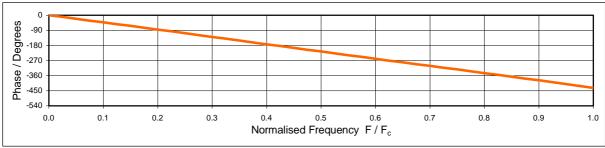
3 Brook Court
Blakeney Road
Beckenham Kent BR3 1HG
www.kemo.com
Tol. + 44 (0) 20 8658 3838

Tel + 44 (0) 20 8658 3838 Fax + 44 (0) 20 8658 4084

## · Kemo Inc.

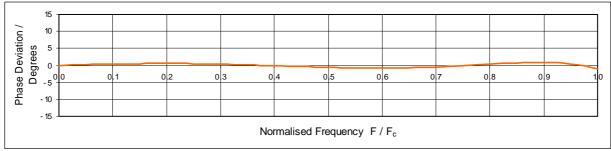
5 Northbrook Way Greenville SC 29615

Tel (864) 297 2522 Fax (864) 675 1530 fr 41.doc



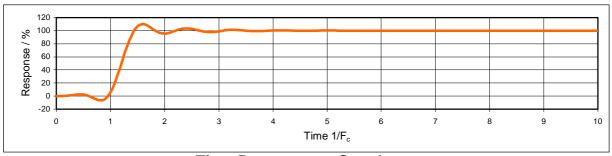
## **Passband Phase Response**

The curve above shows the passband phase response of the Kemo response 41 filter.



## Passband phase deviation

The above curve shows the passband phase variation for the Kemo response 41 filter, this is the difference between the mean phase line and the passband phase response of the filter.



### **Time Response to Step Input**

The curve above shows the time response to a step input to the response 41 filter.

#### Other Filter Responses

Anti-Aliasing (01) – a filter optimised for anti-aliasing protection before sampling and D-A conversion, where analysis is in the frequency domain.

Butterworth (03) (05) – traditional Butterworth filters, often used to match existing systems, type 01 is superior for alias protection, and type 41 is a better general purpose filter.

Bessel (07) (09) – traditional Bessel filters, linear phase, and small time delay with no overshoot, but significant roll off in the passband.

#### **General Notes about Filter Responses**

Selecting a filter is a compromise. We have been manufacturing filters since 1965, and this sheet shows our selection of standard responses built up over a number of years to meet most applications. One of the most important aspects of filter selection is to allow for the total effect on the signal, passband amplitude, phase variation, and step response.

#### Note- F<sub>c</sub> is cut-off frequency

Due to continued product development Kemo Limited reserve the right to change specification without notice

## Kemo Limited

3 Brook Court Blakeney Road Beckenham Kent BR3 1HG www.kemo.com

Tel + 44 (0) 20 8658 3838 Fax + 44 (0) 20 8658 4084 Hochwertige Messtechnik und Beratung aus einer Hand



#### PCB Synotech GmbH

Porschestr. 20 – 30 • 41836 Hückelhoven Tel.: +49 (0) 24 33/44 44 40 – 0 E-Mail: info@synotech.de • www.synotech.de

## Kemo Inc.

5 Northbrook Way Greenville SC 29615

Tel (864) 297 2522 Fax (864) 675 1530 fr\_41.doc